

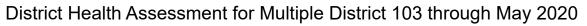
#### District Health Assessment for Multiple District 101 through May 2020

MERNATIONAL				Clubs							Mem	bership				Member	Strength	1 (	Cancella	tion	Rej	oorts	Finance	Le	eadership
Statu District Numl Name of Mor in Stat	er Clubs		i	% Status Quo Clubs n Financia Suspensio	Clubs	Cancelled Clubs	Net	Members In Active Clubs	Members	Current Total Members Count	YTD Add	Net YTD (in Drop Act	cludes ive and	YTD NetGrowth% (includes Active and Status Quo)	Months Ago	Member	Clubs with less	Cancelled Club Age	d Lost Due to	% of Clubs Cancelled for Non-Financia I	% No MMR in 3 Months	% No Officer Report in 12 months	% of Clubs with balance 90+ days	Number of Zone Chairs Recorded	Number District of Officers Region Vacancies Chairs ** Recorded
101 M	7	5 0	75	0%	0	1	-1	1469	0	1469	72	143	-71	-4.61%	1,586	20	51%	65	24	100%	1%	0%	8%	11	0
<b>101 N</b> T(	9) 5	2 0	52	0%	0	2	-2	1215	5 0	1215	62	127	-65	-5.08%	1,304	23	40%	56	0	100%	0%	0%	0%	4	0
101 O	8	4 0	84	0%	0	2	-2	1842	2 0	1842	93	156	-63	-3.31%	1,950	22	49%	43	0	100%	15%	1%	2%	9	0 2nd VDG
101 S	9	6 0	96	0%	0	1	-1	2569	0	2569	127	204	-77	-2.91%	2,702	27	24%	61	19	100%	1%	0%	4%	11	0
101 V	8	7 0	87	0%	0	1	-1	2176	6 0	2176	103	147	-44	-1.98%	2,251	25	32%	39	0	100%	1%	0%	3%	10	0
	394	0	394	0%	0	7	-7	927	1 0	9271	457	777	-320	-3.34%	9,793	24	38%	52	43	100%	4%	0%	4%	45	0



#### District Health Assessment for Multiple District 102 through May 2020

CHIERNATIONIS!				Clubs							Meml	bership				Member	Strength	_	Cancella	tion	Re	ports	Finance	L(	eadership
Status/ District Number Name of Months in Status *	Active Clubs	Clubs in Status Quo		% Status Quo Clubs n Financia Suspensior	Clubs	Cancelled Clubs	Net	Members In Active Clubs		Current Total Members Count	YTD Add	Net YTD (in Drop Act	cludes ive and	YTD NetGrowth% (includes Active and Status Quo)	Months Ago	Member	% of Clubs with less than 20 members	Cancello Club Age	ed Lost Due to	% of Clubs Cancelled for Non-Financia I	% No MMR in 3 Months	% No Officer Report in 12 months	% of Clubs with balance 90+ days	Number of Zone Chairs Recorded	Number District of Officers Region Vacancies Chairs ** Recorded
102 W	103	0	103	0%	0	0	0	4023	0	4023	152	135	17	0.42%	4,055	39	5%	0	0	0%	0%	0%	22%	13	3
102 E	97 69	-	97 69	0% 0%	0	0	0	3470 2957		3470 2957	127 92	119 66	8 26		3,501 2,961		2% 1%	0		0% 0%	0% 0%	0% 0%	33% 33%	15 8	3 2nd VDG
	269	0	269	0%	0	0	0	10450	0	10450	371	320	51	0.49%	10,517	39	3%	0	0	0%	0%	0%	29%	36	9



														•			J	•						
COVERNATIONAL TO				Clubs							Mem	bership			Membe	r Strength	1	Cancella	ition	Re	ports	Finance	L	eadership
Status/ District Number Name of Months in Status *		Clubs in Status Quo	Clubs	% Status Quo Clubs n Financial Suspension	Clubs		Net	Members	Current Members In Status Quo Clubs	Total		YTD (include: Drop Active an		s Months d Ago	2 Member	Clubs with less	Cancelle Club	d Lost Due to	% of Clubs Cancelled for Non-Financia I	% No MMR in 3 Months	% No Officer Report in 12 months	% of Clubs with balance 90+ days	Number of Zone Chairs Recorded	Number District of Officers Region Vacancies Chairs ** Recorded
103 N	103	0	103	0%	0	2	-2	2172	2 0	2172	142	177 -3	5 -1.59%	2,241	21	44%	36	14	100%	2%	0%	18%	0	0 2nd VDG
103NIE	72	0	72	0%	1	0	1	1648	3 0	1648	105	105	0 0.00%	1,640	23	32%	0	0	0%	0%	0%	25%	11	0 2nd VDG
103 E	112	0	112	0%	3	1	2	2496	6 0	2496	194	161 3	3 1.34%	2,486	22	36%	55	0	100%	0%	0%	21%	19	0 2nd VDG
103 C	70	0	70	0%	0	1	-1	1606	5 0	1606	85	90	-5 -0.31%	1,636	23	40%	26	0	100%	6%	0%	19%	0	0
103CC	76	0	76	0%	1	1	0	1407	7 0	1407	131	170 -3	9 -2.70%	1,445	19	59%	56	0	100%	3%	0%	7%	0	1
103CE	65	0	65	0%	0	0	0	1496	6 0	1496	65	111 -4	6 -2.98%	1,554	23	25%	0	0	0%	0%	0%	8%	9	3
103CS	90	0	90	0%	0	1	-1	2236	6 0	2236	103	138 -3	5 -1.54%	2,313	25	33%	50	0	100%	11%	0%	26%	17	6 2nd VDG
103CW	73	0	73	0%	1	0	1	1508	3 0	1508	104	92 1	2 0.80%	1,487	21	47%	0	0	0%	1%	0%	22%	12	0 2nd VDG
103SE	70	0	70	0%	0	0	0	1409	9 0	1409	71	134 -6	3 -4.28%	1,479	20	50%	0	0	0%	0%	0%	17%	10	5 2nd VDG
103 S	112	0	112	0%	1	3	-2	2372	2 0	2372	168	215 -4	7 -1.94%	2,460	21	42%	15	19	100%	4%	0%	0%	18	0 2nd VDG
103SW	92	0	92	0%	1	0	1	1781	I 0	1781	133	119 1	4 0.79%	1,785	19	55%	0	0	0%	0%	0%	9%	12	0 2nd VDG
103 W	82	0	82	0%	2	0	2	1726	5 0	1726	132	126	6 0.35%	1,764	21	48%	0	0	0%	12%	0%	16%	0	0
<b>103IE</b> T(24)	51	0	51	0%	0	1	-1	909	0	909	48	84 -3	6 -3.81%	975	18	65%	40	0	100%	0%	0%	22%	8	0 GLT
<b>103IP</b> T(24)	46	0	46	0%	2	3	-1	762	2 0	762	109	98 1	1 1.46%	771	17	65%	28	16	100%	30%	2%	2%	0	0 2nd VDG
103IW	81	0	81	0%	1	1	0	1522	2 0	1522	97	121 -2	4 -1.55%	1,547	19	59%	41	0	100%	10%	0%	0%	10	0
	1195	0	1195	0%	13	14	-1	2505	0 0	25050	1687	1941 -25	4 -1.00%	25,583	21	46%	34	49	100%	5%	0%	14%	126	15



#### District Health Assessment for Multiple District 103 through May 2020

MICRIATIONIS				Clubs							Meml	bership				Member	Strength	1	Cancella	tion	Rej	oorts	Finance	Le	eadership
Status/ District Number Name of Months in Status	s	Clubs in Status Quo	i	% Status Quo Clubs n Financia Suspensio	Clubs	Cancelled Clubs	Net	Members In Active Clubs	Members	Current Total Members Count		Neto YTD (inc Drop Act	cludes ive and	YTD NetGrowth% (includes Active and Status Quo)	Months Ago	Member	% of Clubs with less than 20 members	Cancelle Club	d Lost Due to	% of Clubs Cancelled for Non-Financia I	% No MMR in 3 Months	% No Officer Report in 12 months	% of Clubs with balance 90+ days	Number of Zone Chairs Recorded	Number District of Officers Region Vacancies Chairs ** Recorded
104 A	73	0	73	0%	0	0	0	1548	0	1548	74	115	-41	-2.58%	1,591	21	49%	0	0	0%	81%	7%	5%	11	0
104 B	74	1	75	0%	0	1	-1	1878	1	1879	94	111	-17	-0.90%	1,927	25	29%	65	0	100%	68%	1%	3%	11	0 2nd VDG
104 C	76	0	76	0%	0	0	0	1760	0	1760	65	118	-53	-2.92%	1,795	23	37%	0	0	0%	72%	4%	5%	11	0
104 D	87	0	87	0%	0	1	-1	2024	. 0	2024	90	137	-47	-2.27%	2,096	23	41%	51	0	100%	78%	6%	3%	11	0
104 E	86	0	86	0%	0	1	-1	2276	5 0	2276	114	179	-65	-2.78%	2,343	26	19%	45	27	100%	65%	5%	5%	11	0
	396	1	397	0%	0	3	-3	9486	6 1	9487	437	660	-223	-2.30%	9,752	24	35%	54	27	100%	73%	5%	4%	55	0



#### District Health Assessment for Multiple District 105 through May 2020

OFFRIATION IN				Clubs							Mem	bership				Member	Strength		Cancella	ation	Re	ports	Finance	L	eadership
Status/ District Number Name of Months in Status *	Active Clubs	Clubs in Status Quo		% Status Quo Clubs in Financia Suspension	Clubs	Cancelled Clubs	Net	Current Members In Active Clubs		Current Total Members Count	YTD Add	Ne YTD (ir Drop Ac	ncludes tive and	YTD NetGrowth% (includes Active and Status Quo)	Months Ago		% of Clubs with less than 20 members	Cancelle Club	ed Lost Due to	% of Clubs Cancelled for Non-Financia I	% No MMR in 3 Months	% No Officer Report in 12 months	% of Clubs with balance 90+ days	Number of Zone Chairs Recorded	Number District of Officers Region Vacancie Chairs ** Recorded
105 A	63	0	63	3 0%	0	0	0	1291	0	1291	94	107	-13	-1.00%	1,322	20	59%	0	0	0%	10%	0%	6%	9	0
105CE	95	0	95	5 0%	1	3	-2	1760	0	1760	121	146	-25	-1.40%	1,858	19	59%	37	21	100%	5%	0%	2%	15	6
105CN	99	0	99	0%	0	6	-6	1467	0	1467	94	196	-102	-6.50%	1,582	15	75%	32	42	100%	21%	1%	2%	15	8
105CW	91	0	91	I 0%	0	0	0	1673	0	1673	114	153	-39	-2.28%	1,746	18	60%	0	0	0%	14%	0%	11%	17	0
105 N	82	0	82	2 0%	0	0	0	1319	0	1319	75	127	-52	-3.79%	1,400	16	71%	0	0	0%	28%	0%	2%	15	0
<b>105SC</b> T(11)	60	0	60	0%	1	3	-2	1214	0	1214	108	133	-25	-2.02%	1,276	20	53%	54	23	100%	12%	0%	2%	11	5
105SE	61	0	61	I 0%	0	1	-1	1298	0	1298	86	131	-45	-3.35%	1,371	21	51%	55	0	100%	10%	0%	3%	12	0
<b>105SW</b> T(11)	62	0	62	2 0%	0	1	-1	1212	0	1212	106	114	-8	-0.66%	1,235	20	53%	45	6	100%	0%	0%	2%	11	0
	613	0	613	3 0%	2	14	-12	11234	. 0	11234	798	1107	-309	-2.68%	11,790	18	61%	40	92	100%	13%	0%	4%	105	19



#### District Health Assessment for Multiple District 106 through May 2020

CHTERNATION IN				Clubs							Meml	ership				Member	Strength		Cancella	tion	Re	oorts	Finance	Le	eadersh	nip
Status/ District Number Name of Month in Status	Clubs	Clubs in Status Quo	i	% Status Quo Clubs in Financia Suspension	Clubs	Cancelled Clubs	Net	Current Members M In Active II Clubs		Current Total Members Count	YTD Add	Ne YTD (ii Drop Ac	ncludes tive and	YTD NetGrowth% (includes Active and Status Quo)	Months Ago	Member	% of Clubs with less than 20 members	Averag Cancelle Club Age	ed Lost Due to	% of Clubs Cancelled for Non-Financia I	% No MMR in 3 Months	% No Officer Report in 12 months	% of Clubs with balance 90+ days	Number of Zone Chairs Recorded	Numbe of Regio Chair Record	Officers n Vacancies s **
106 A	93	0	93	0%	0	1	-1	1449	0	1449	86	114	-28	-1.90%	1,488	16	72%	58	0	100%	72%	0%	0%	0	0 :	2nd VDG
106 B	116 74		116 74		0	0	0	2589 1460	0	2589 1460	135 96	215 101	-80 -5	-3.00% -0.34%	2,678 1,485		41% 51%	0 60	·	0% 100%	72% 74%	3% 1%	0% 0%	0 5	0	
	283	0	283	0%	0	2	-2	5498	0	5498	317	430	-113	-2.01%	5,651	19	54%	59	2	100%	72%	1%	0%	5	0	



#### District Health Assessment for Multiple District 107 through May 2020

TITER	VATIONAL T				Clubs							Mem	bership				Member	Strength		Cancella	tion	Rej	ports	Finance	Le	eadership
	Status/ ct Number e of Months in Status *	Active Clubs	Clubs in Status Quo	Clubs	% Status Quo Clubs n Financial Suspension	Clubs	Cancelled Clubs		Members	Current Members In Status Quo Clubs	Current Total Members Count	YTD Add	YTD (inclu Drop Active	rowth N udes e and	YTD NetGrowth% (includes Active and Status Quo)	Member Count 12 Months Ago	Average Member Count Per Club	% of Clubs with less than 20 members	Cancelle Club	d Lost Due to	% of Clubs Cancelled for Non-Financia I	% No MMR in 3 Months	% No Officer Report in 12 months	% of Clubs with balance 90+ days	Number of Zone Chairs Recorded	Number District of Officers Region Vacancies Chairs ** Recorded
107 A		87	0	87	0%	0	0	0	2247	0	2247	89	121	-32	-1.40%	2,302	26	28%	0	0	0%	25%	0%	5%	16	5
107 B	T(24)	48	0	48	0%	1	0	1	983	0	983	51	76	-25	-2.48%	1,016	20	46%	0	0	0%	19%	0%	6%	9	1
107 C		86	0	86	0%	0	0	0	2229	0	2229	122	122	0	0.00%	2,248	26	17%	0	0	0%	28%	0%	0%	16	0
107 D		61	0	61	0%	0	6	-6	1567	0	1567	61	136	-75	-4.57%	1,716	26	18%	47	56	100%	15%	0%	7%	8	0 GST
107 E		78	0	78	0%	0	0	0	1776	0	1776	45	101	-56	-3.06%	1,852	23	33%	0	0	0%	24%	0%	3%	13	0
107 F		63	0	63	0%	0	0	0	1525	0	1525	45	84	-39	-2.49%	1,588	24	29%	0	0	0%	17%	0%	0%	9	0
107 G	T(1)	60	0	60	0%	0	0	0	1248	0	1248	42	70	-28	-2.19%	1,303	21	47%	0	0	0%	10%	0%	3%	11	5
107 H	T(14)	49	0	49	0%	0	1	-1	1195	0	1195	44	76	-32	-2.61%	1,255	24	24%	7	6	100%	16%	0%	8%	9	0
107 I	T(24)	52	0	52	0%	0	2	-2	1111	0	1111	56	75	-19	-1.68%	1,153	21	38%	33	1	100%	25%	0%	4%	8	3
107 K	T(1)	51	0	51	0%	0	1	-1	1248	0	1248	40	88	-48	-3.70%	1,333	24	18%	56	0	100%	20%	0%	6%	0	0
107 L	T(24)	40	0	40	0%	0	1	-1	1020	0	1020	52	77	-25	-2.39%	1,086	26	30%	18	0	100%	10%	0%	0%	9	0
107 M		66	0	66	0%	0	0	0	1638	0	1638	59	126	-67	-3.93%	1,724	25	32%	0	0	0%	20%	0%	2%	10	4
107 N		75	0	75	0%	0	0	0	1747	0	1747	80	95	-15	-0.85%	1,815	23	41%	0	0	0%	7%	0%	0%	11	5
107 O	T(24)	55	0	55	0%	0	0	0	1105	0	1105	32	85	-53	-4.58%	1,170	20	51%	0	0	0%	0%	0%	4%	8	0
		871	0	871	0%	1	11	-10	20639	9 0	20639	818	1332	-514	-2.43%	21,561	24	32%	39	63	100%	18%	0%	3%	137	23



																		9.							
MITERIATIONIN	-			Clubs							Mem	bership				Member	Strength		Cancellat	ion	Rep	oorts	Finance	L	eadership
Status/ District Number Name of Months in Status *	Clubs	Clubs in Status Quo	Clubs	% Status Quo Clubs in Financial Suspension	Clubs	Cancelled Clubs	Net	Members In Active	Members	Total Members		YTD (included) Drop Active	owth Ne des (i and A		Member Count 12 Months Ago		% of Clubs with less than 20 members	Cancelle Club	Due to	% of Clubs Cancelled for Ion-Financia	% No MMR in 3 Months	% No Officer Report in 12 months	% of Clubs with balance 90+ days	Number of Zone Chairs Recorded	Number District of Officers Region Vacancies Chairs ** Recorded
108IA1	72	0	72	0%	0	0	0	2136	0	2136	86	139	-53	-2.42%	2,214	30	26%	0	0	0%	7%	0%	4%	11	3
108IA2	65	0	65	0%	1	0	1	1757	0	1757	118	133	-15	-0.85%	1,811	27	29%	0	0	0%	23%	0%	2%	10	0
108IA3	61	0	61	0%	1	0	1	1955	0	1955	108	77	31	1.61%	1,963	32	15%	0	0	0%	13%	0%	0%	11	4
108IB1	88	0	88	0%	1	0	1	2544	0	2544	171	157	14	0.55%	2,574	29	25%	0	0	0%	24%	0%	1%	11	5
108IB2	58	0	58	0%	0	1	-1	1562	0	1562	56	112	-56	-3.46%	1,643	27	29%	22	6	100%	19%	0%	0%	10	5
108IB3	71	0	71	0%	3	1	2	1909	0	1909	170	170	0	0.00%	1,932	27	27%	12	9	100%	24%	0%	1%	13	0
<b>108IB4</b> T(24)	49	0	49	0%	0	1	-1	1138	0	1138	67	84	-17	-1.47%	1,185	23	47%	31	9	100%	22%	0%	0%	0	0
108TA1	53	0	53	0%	0	0	0	1919	0	1919	93	94	-1	-0.05%	1,934	36	0%	0	0	0%	17%	0%	2%	8	0
108TA2	52	0	52	0%	0	0	0	1468	0	1468	63	76	-13	-0.88%	1,491	28	31%	0	0	0%	0%	0%	0%	9	3
108TA3	53	0	53	0%	0	0	0	1590	0	1590	111	105	6	0.38%	1,611	30	17%	0	0	0%	2%	0%	2%	10	5
108TB	84	0	84	0%	0	1	-1	2476	0	2476	122	157	-35	-1.39%	2,579	29	19%	26	16	100%	17%	0%	1%	17	0
108 A	89	0	89	0%	0	0	0	3379	0	3379	146	264 -	-118	-3.37%	3,514	38	11%	0	0	0%	17%	1%	0%	14	7
108AB	89	0	89	0%	2	0	2	2653	0	2653	256	181	75	2.91%	2,575	30	22%	0	0	0%	13%	0%	0%	19	0
108 L	132	0	132	0%	0	1	-1	3459	0	3459	155	220	-65	-1.84%	3,579	26	30%	49	0	100%	17%	0%	1%	26	9
108 LA	92	0	92	0%	1	0	1	3167	0	3167	196	141	55	1.77%	3,158	34	13%	0	0	0%	14%	0%	2%	15	7
108 YA	135	0	135	0%	4	0	4	3517	0	3517	417	291	126	3.72%	3,452	26	33%	0	0	0%	23%	0%	4%	27	11



MIERNATIONAL				Clubs							Mem	bership				Member	Strength		Cancella	tion	Rej	ports	Finance	Le	eadership	
Status/ District Number Name of Months in Status *	Active Clubs	Clubs in Status Quo		% Status Quo Clubs in Financia Suspensior	Clubs	Cancelled Clubs	Net	Current Members I In Active I Clubs		Total	YTD Add	NetC YTD (inc Drop Acti	ludes ve and	YTD NetGrowth% (includes Active and Status Quo)	Count 12 Months Ago		% of Clubs with less than 20 members	Cancelle Club	ed Lost Due to	% of Clubs Cancelled for Non-Financia I	% No MMR in 3 Months	% No Officer Report in 12 months	% of Clubs with balance 90+ days	Number of Zone Chairs Recorded	Number Distri of Office Region Vacano Chairs ** Recorded	ers
108 YB	113	0	113	0%	4	0	4	3520	0	3520	363	274	89	2.59%	3,455	31	22%	0	0	0%	22%	0%	4%	29	10	
	1356	0	1356	0%	17	5	12	40149	0	40149	2698	2675	23	0.06%	40,670	30	24%	28	40	100%	17%	0%	2%	240	69	



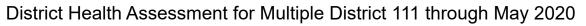
#### District Health Assessment for Multiple District 109 through May 2020

MIERN	TIONAL				Clubs							Meml	pership				Member	Strength		Cancella	tion	Rej	ports	Finance	Le	eadership	
	Status/ Number of Months in Status *	Active Clubs	Clubs in Status Quo		% Status Quo Clubs in Financia Suspensior	Clubs	Cancelle Clubs	Net	Current Members In Active Clubs	Members		YTD Add	NetG YTD (incl Drop Activ	ludes /e and	YTD NetGrowth% (includes Active and Status Quo)	Months Ago	Member	% of Clubs with less than 20 members	Average Cancelle Club Age	ed Lost Due to	% of Clubs Cancelled for Non-Financia I	% No MMR in 3 Months	% No Officer Report in 12 months	% of Clubs with balance 90+ days	Number of Zone Chairs Recorded		District Officers /acancies **
109 A	T(21)	50	0	50	0%	0	0	0	1209	0	1209	37	57	-20	-1.63%	1,245	24	42%	0	0	0%	40%	0%	16%	9	0	
109 B	T(24)	32	0	32	0%	0	2	-2	852	0	852	29	68	-39	-4.38%	899	27	28%	61	27	100%	28%	0%	19%	5	0	
	·	82	0	82	0%	0	2	-2	2061	0	2061	66	125	-59	-2.78%	2,144	25	37%	61	27	100%	35%	0%	17%	14	0	



#### District Health Assessment for Multiple District 110 through May 2020

MIERNATIONAL				Clubs							Mem	bership				Member	Strength	l	Cancella	tion	Re	ports	Finance	Le	eadersh	nip
Status/ District Number Name of Months in Status *	Active Clubs	Clubs in Status Quo		% Status Quo Clubs in Financia Suspension	Clubs	Cancelled Clubs		Current Members In Active Clubs		Current Total Members Count	YTD Add	Net YTD (in Drop Act	ncludes tive and	YTD NetGrowth% (includes Active and Status Quo)	Months Ago	Average Member Count Per Club	% of Clubs with less than 20 members	Averaç Cancell Club Age	Due to	% of Clubs Cancelled for Non-Financia I	% No MMR in 3 Months	% No Officer Report in 12 months	% of Clubs with balance 90+ days	Number of Zone Chairs Recorded	Numbe of Regio Chair Record	Officers n Vacancies s **
110AN	66	0	66	0%	0	0	0	1462	0	1462	87	72	15	1.04%	1,495	22	41%	0	0	0%	45%	32%	0%	0	0 (	GLT,GMT
110AZ	73	0	73	0%	0	0	0	2008	0	2008	117	62	55	2.82%	1,992	28	18%	0	0	0%	26%	16%	0%	0	0 (	GLT,GMT
110BN	72	0	72	0%	0	0	0	1798	0	1798	111	89	22	1.24%	1,852	25	22%	0	0	0%	25%	32%	0%	0	0	GLT,GMT
110BZ	71	0	71	0%	0	0	0	1921	0	1921	125	70	55	2.95%	1,895	27	13%	0	0	0%	18%	17%	0%	0	0 (	GLT,GMT
110CO	81	0	81	0%	0	0	0	1988	0	1988	104	89	15	0.76%	1,974	25	26%	0	0	0%	32%	33%	0%	0	0	GLT,GMT
110CW	73	0	73	0%	0	0	0	1843	0	1843	119	68	51	2.85%	1,833	25	21%	0	0	0%	34%	34%	0%	0	0 (	GLT,GMT
	436	0	436	0%	0	0	0	11020	0	11020	663	450	213	1.97%	11,041	25	23%	0	0	0%	30%	28%	0%	0	0	



THE				Clubs							Meml	bership			Membe	er Strength	1	Cancella	ition	Re	ports	Finance	Le	eadership
Status/ District Number Name of Months in Status *	Active Clubs	Clubs in Status Quo	Clubs		Clubs	Clubs	Net	Current Members In Active Clubs	Members	Current Total Members Count		YTD (include: Drop Active an	s (inclu	vth% Count des Month and Ago	12 Member s Count	Clubs with less	Cancelle Club Age	ed Lost Due to	% of Clubs Cancelled for Non-Financia I	% No MMR in 3 Months	% No Officer Report in 12 months	% of Clubs with balance 90+ days	Number of Zone Chairs Recorded	Number District of Officers Region Vacancies Chairs ** Recorded
111BN	63	0	63	0%	0	0	0	2296	0	2296	60	62	-2 -0.09	0% 2,29	7 36	8%	0	0	0%	14%	0%	3%	7	0
111BO	43	0	43	0%	0	0	0	1686	0	1686	63	<b>44</b> 1	19 1.14	I% 1,67	39	2%	0	0	0%	0%	0%	12%	6	0 2nd VDG
111MN	133	0	133	0%	1	0	1	4288	0	4288	162	157	5 0.12	2% 4,26	32	7%	0	0	0%	23%	0%	6%	0	0
111MS	115	0	115	0%	1	0	1	4158	0	4158	180	140 4	40 0.97	7% 4,10	36	3%	0	0	0%	14%	0%	6%	0	0
111NB	58	0	58	0%	0	0	0	2028	0	2028	64	48 1	16 0.80	)% 2,00	35	3%	0	0	0%	10%	0%	5%	0	0
111NW	75	0	75	0%	0	0	0	2474	0	2474	71	83 -1	12 -0.48	3% 2,48	33	4%	0	0	0%	12%	0%	11%	0	0 2nd VDG
111 N	110	0	110	0%	0	1	-1	3603	0	3603	140	188 -4	48 -1.31	1% 3,63	33	6%	59	23	100%	15%	0%	5%	0	0 GMT
111RN	72	0	72	0%	0	0	0	2465	0	2465	75	100 -2	25 -1.00	)% 2,50	34	7%	0	0	0%	19%	0%	13%	0	0
111RS	82	0	82	0%	0	0	0	2667	0	2667	84	103 -1	19 -0.71	1% 2,69	33	9%	0	0	0%	13%	0%	4%	0	0
111WL	108	0	108	0%	0	0	0	3772	0	3772	108	113	-5 -0.13	3,77	35	3%	0	0	0%	18%	0%	6%	0	0
111WR	89	0	89	0%	1	0	1	3283	0	3283	121	113	8 0.24	1% 3,20	37	3%	0	0	0%	15%	0%	12%	0	0
111BS	110	0	110	0%	0	0	0	3749	0	3749	161	152	9 0.24	1% 3,73	34	7%	0	0	0%	7%	0%	6%	0	0
111NH	90	0	90	0%	1	0	1	3056	0	3056	109	132 -2	23 -0.75	5% 3,08	34	4%	0	0	0%	3%	0%	9%	0	0
111SW	43	0	43	0%	1	0	1	1584	0	1584	90	47 4	43 2.79	9% 1,54	37	5%	0	0	0%	12%	0%	7%	0	0 2nd VDG
111SM	95	0	95	0%	0	0	0	3509	0	3509	82	89	-7 -0.20	)% 3,50	37	3%	0	0	0%	16%	0%	7%	0	0
111SN	57	0	57	0%	0	0	0	1955	0	1955	74	55 1	19 0.98	3% 1,93	34	4%	0	0	0%	5%	0%	7%	10	0
								l							I									



#### District Health Assessment for Multiple District 111 through May 2020

WIERWATIONAL	<b>y</b> _				Clubs							Mem	bership	o			Member	Strength		Cancella	tion	Re	ports	Finance	Le	eadership
District Nu Name of N	umber	Active Clubs	Clubs in Status Quo		% Status Quo Clubs in Financia Suspension	Clubs	Cancelle Clubs	Net	Current ( Members M In Active II Clubs		Current Total Members Count		YTD ( Drop A	(includes	YTD NetGrowth% (includes Active and Status Quo)	Months Ago	Member	% of Clubs with less than 20 members	Averag Cancelle Club Age	ed Lost Due to	% of Clubs Cancelled for Non-Financia I	% No MMR in 3 Months	% No Officer Report in 12 months	% of Clubs with balance 90+ days	Number of Zone Chairs Recorded	Number District of Officers Region Vacancies Chairs ** Recorded
111ON		87	0	87	0%	0	1	-1	2203	0	2203	92	110	-18	-0.81%	2,235	25	18%	19	3	100%	18%	0%	7%	0	0
111OS		77	0	77	0%	0	1	-1	1853	0	1853	67	102	-35	-1.85%	1,894	24	29%	19	22	100%	38%	0%	5%	0	0
111OM		71	0	71	0%	1	0	1	1917	0	1917	85	64	21	1.11%	1,901	27	15%	0	0	0%	28%	0%	6%	0	0
		1578	0	1578	0%	6	3	3	52546	0	52546	1888	1902	-14	-0.03%	52,532	33	7%	32	48	100%	15%	0%	7%	23	0



#### District Health Assessment for Multiple District 112 through May 2020

MERNATIONAL				Clubs							Mem	bership				Member	Strength	Cancell	ation	Re	ports	Finance	<u>L</u> (	eadership
Status/ District Number Name of Months in Status	s	Clubs in Status Quo	i	% Status Quo Clubs n Financia Suspensio	Clubs	Cancelle Clubs	Net	Members In Active Clubs			YTD Add	Net YTD (in Drop Act	cludes tive and	YTD NetGrowth% (includes Active and Status Quo)	Months Ago		% of Clubs with less than 20 members	1 0	Cancelled	% No MMR in 3 Months	% No Officer Report in 12 months	% of Clubs with balance 90+ days	Number of Zone Chairs Recorded	Number District of Officers Region Vacancies Chairs ** Recorded
112 A	56	0	56	0%	0	0	0	2006	0	2006	68	67	1	0.05%	2,003	36	9%	0 0	0%	0%	0%	27%	8	4
112 B	68	0	68	0%	0	1	-1	1921	0	1921	78	96	-18	-0.93%	1,941	28	24%	41 9	100%	0%	0%	13%	11	4
<b>112 C</b> T(24)	57	0	57	0%	0	0	0	1029	0	1029	77	146	-69	-6.28%	1,083	18	63%	0 0	0%	0%	0%	14%	7	0
112 D	100	0	100	0%	0	0	0	2361	0	2361	137	178	-41	-1.71%	2,406	24	37%	0 (	0%	0%	1%	15%	13	0
	281	0	281	0%	0	1	-1	7317	7 0	7317	360	487	-127	-1.71%	7,433	26	33%	41 9	100%	0%	0%	17%	39	8



#### District Health Assessment for Multiple District 114 through May 2020

CATERNATIONAL				Clubs							Mem	bership				Member	Strength		Cancella	tion	Rep	oorts	Finance	Le	aders	hip
Status District Number Name of Mont in Statu	r Clubs	Clubs in Status Quo		% Status Quo Clubs In Financia Suspensior	Clubs		Net		Members	Current Total Members Count	YTD Add	Net@ YTD (inc Drop Activ	ludes ve and	YTD letGrowth% (includes Active and Status Quo)	Months Ago	Average Member Count Per Club	% of Clubs with less than 20 members	Cancelle Club	ed Lost Due to	% of Clubs Cancelled for Non-Financia I	% No MMR in 3 Months	% No Officer Report in 12 months	% of Clubs with balance 90+ days	Number of Zone Chairs Recorded	Numb of Region Chai Recor	Officers on Vacancies rs **
114 W	88	0	88	0%	0	0	0	3057	0	3057	118	107	11	0.36%	3,055	35	7%	0	0	0%	0%	0%	20%	12	4	
114 O 114 M	79		79 94		0	0	0	2300		2300 3286	86 135	128 92	-42 43	-1.79% 1.33%	2,355 3,266	29 35	24% 2%	0	0	0% 0%	0% 1%	0% 0%	0% 17%	0 12	-	2nd VDG,GMT,GST 2nd VDG
															,											
	261	0	261	0%	1	0	1	8643	0	8643	339	327	12	0.14%	8,676	33	10%	0	0	0%	0%	0%	13%	24	6	



#### District Health Assessment for Multiple District 115 through May 2020

CAVTERNIA	TIONAL				Clubs							Meml	bership	)			Member	Strength		Cancella	tion	Rep	oorts	Finance	Le	eadership	
Name	Status/ Number of Months in Status *	Active Clubs	Clubs in Status Quo		% Status Quo Clubs in Financia Suspensior	Clubs	Cancelle Clubs	Net	Current Members In Active Clubs	Members	Current Total Members Count	YTD Add	YTD (i Drop A	ncludes ctive and	YTD NetGrowth% (includes Active and Status Quo)	Months Ago	Member	% of Clubs with less than 20 members	Cancelle Club	ed Lost Due to	% of Clubs Cancelled for Non-Financia I	% No MMR in 3 Months	% No Officer Report in 12 months	% of Clubs with balance 90+ days	Number of Zone Chairs Recorded		District Officers /acancies **
115CN	T(7)	37	0	37	0%	0	3	-3	1225	0	1225	47	147	-100	-7.55%	1,291	33	22%	15	52	0%	46%	0%	8%	9	0	_
115CS		63	0	63	0%	0	1	-1	1464	0	1464	104	193	-89	-5.73%	1,500	23	48%	30	17	0%	41%	0%	13%	13	7	
		100	0	100	0%	0	4	-4	2689	0	2689	151	340	-189	-6.57%	2,791	27	38%	19	69	0%	43%	0%	11%	22	7	



#### District Health Assessment for Multiple District 116 through May 2020

INTER	ATIONAL				Clubs							Meml	bership	1			Member	Strength	١	Cancella	tion	Re	ports	Finance	Le	eadership	,
	Status/ t Number of Months in Status *	Active Clubs	Clubs in Status Quo	Clubs	% Status Quo Clubs in Financia Suspensior	Clubs		Net	Current Members In Active Clubs	Members			YTD (i Drop A	ncludes ctive and	YTD NetGrowth% (includes Active and Status Quo)	Months Ago	Member	% of Clubs with less than 20 members	Cancello Club Age	ed Lost Due to	% of Clubs Cancelled for Non-Financia I	% No MMR in 3 Months	% No Officer Report in 12 months	% of Clubs with balance 90+ days	Number of Zone Chairs Recorded	of Region \ Chairs	Officers Vacancies
116 A	T(24)	32	0	32	0%	0	1	-1	691	0	691	72	97	-25	-3.49%	701	22	53%	31	14	100%	38%	6%	31%	9	0	
116 B	T(24)	37	0	37	0%	0	6	-6	914	0	914	78	192	-114	-11.09%	1,051	25	46%	16	69	83%	24%	0%	16%	10	0	
		69	0	69	0%	0	7	-7	1605	0	1605	150	289	-139	-7.97%	1,752	23	49%	18	83	86%	30%	3%	23%	19	0	



#### District Health Assessment for Multiple District 117 through May 2020

TATERN	TIONAL				Clubs							Mem	bership				Member	Strength		Cancella	tion	Rep	oorts	Finance	Le	eadership	
	Status/ t Number of Months in Status *	Active Clubs	Clubs in Status Quo		% Status Quo Clubs in Financia Suspensior	Clubs		Net		Members		YTD Add	NetG YTD (incl Drop Activ	ludes ve and	YTD NetGrowth% (includes Active and Status Quo)	Months Ago	Member	% of Clubs with less than 20 members	Cancelle Club	ed Lost Due to	% of Clubs Cancelled for Non-Financia I	% No MMR in 3 Months	% No Officer Report in 12 months	% of Clubs with balance 90+ days	Number of Zone Chairs Recorded		District Officers /acancies **
117 A	T(24)	39	0	39	0%	1	0	1	871	0	871	103	100	3	0.35%	894	22	51%	0	0	0%	31%	0%	8%	11	4	
117 B	T(7)	52	0	52	0%	0	1	-1	1200	0	1200	50	147	-97	-7.48%	1,293	23	46%	10	8	0%	8%	0%	6%	13	4	
		91	0	91	0%	1	1	0	2071	0	2071	153	247	-94	-4.34%	2,187	23	48%	10	8	0%	18%	0%	7%	24	8	



#### District Health Assessment for Multiple District 118 through May 2020

THIER	ATIONAL TO				Clubs							Mem	bership				Membei	Strength	l	Cancella	tion	Re	ports	Finance	Le	adership
	Status/ et Number of Months in Status *	Active Clubs	Clubs in Status Quo		% Status Quo Clubs In Financia Suspension	Clubs	Cancelled Clubs	Net	Current Members In Active Clubs		Current Total Members Count	YTD Add	Net YTD (in Drop Act	cludes ive and	YTD NetGrowth% (includes Active and Status Quo)	Months Ago	Member	% of Clubs with less than 20 members	Averag Cancello Club Age	Due to	% of Clubs Cancelled for Non-Financia I	% No MMR in 3 Months	% No Officer Report in 12 months	% of Clubs with balance 90+ days	Number of Zone Chairs Recorded	Number District of Officers Region Vacancies Chairs ** Recorded
118 T	T(24)	31	0	31	0%	0	1	-1	588	0	588	28	57	-29	-4.70%	632	19	61%	28	0	100%	6%	0%	6%	8	4
118 U	T(24)	61	0	61	0%	1	3	-2	1154	0	1154	147	164	-17	-1.45%	1,146	19	61%	5	20	67%	20%	0%	18%	14	7
118 R	T(22)	64	0	64	0%	1	2	-1	1169	0	1169	110	164	-54	-4.42%	1,271	18	55%	19	30	100%	45%	3%	27%	12	5
118 K	T(24)	31	0	31	0%	0	1	-1	701	0	701	45	64	-19	-2.64%	759	23	52%	31	8	100%	42%	0%	39%	8	4
118 E	T(24)	41	0	41	0%	1	1	0	819	0	819	101	92	9	1.11%	845	20	49%	26	8	0%	5%	0%	15%	10	0
118 Y		61	0	61	0%	2	1	1	1390	0	1390	187	106	81	6.19%	1,360	23	39%	9	1	100%	8%	0%	20%	18	6
		289	0	289	0%	5	9	-4	5821	l 0	5821	618	647	-29	-0.50%	6,013	20	52%	16	67	78%	22%	1%	21%	70	26



#### District Health Assessment for District 113 through May 2020

•	WERNATIONAL				Clubs							Meml	bership				Member	Strength		Cancella	tion	Rep	ports	Finance	Le	eadership	<u> </u>
	Status/ strict Number ame of Months in Status	3	Clubs in Status Quo		% Status Quo Clubs in Financial Suspensior	Clubs I		Net	Current Members I In Active Clubs	Members	Total	YTD Add	Neto YTD (inc Drop Acti	ludes ve and	YTD NetGrowth% (includes Active and Status Quo)	Count 12 Months Ago	Count	% of Clubs with less than 20 members	Cancelle Club	d Lost Due to	% of Clubs Cancelled for Non-Financia I	% No MMR in 3 Months	% No Officer Report in 12 months	% of Clubs with balance 90+ days	Number of Zone Chairs Recorded	of	Officers Vacancies **
113	Р	24	0	24	0%	0	0	0	909	0	909	25	44	-19	-2.05%	925	38	8%	0	0	0%	38%	0%	0%	4	0	
		24	0	24	0%	0	0	0	909	0	909	25	44	-19	-2.05%	925	38	8%	0	0	0%	38%	0%	0%	4	0	



#### District Health Assessment for District 119 through May 2020

To the second	TERNATIONAL	Clubs										Memb	oership			Member	Strength		Cancella	tion	Re	ports	Finance	Le	eadership	
	Status/ rict Number ne of Months in Status *	Active Clubs	Clubs in Status Quo		% Status Quo Clubs in Financia Suspensior	Clubs I	Cancelled Clubs	Net		Members		YTD Add	YTD (includ Drop Active a	wth NetGrowth%	6 Count 12 Months Ago		with less	Cancelle Club	ed Lost Due to	% of Clubs Cancelled for Non-Financia I	% No MMR in 3 Months	% No Officer Report in 12 months	% of Clubs with balance 90+ days	Number of Zone Chairs Recorded	Number Di of Of Region Vac Chairs Recorded	fficers
119	T(24)	43	0	43	0%	1	0	1	860	0	860	83	105	-22 -2.49%	895	20	44%	0	0	0%	19%	0%	9%	6	3	
		43	0	43	0%	1	0	1	860	0	860	83	105	-22 -2.49%	895	20	44%	0	0	0%	19%	0%	9%	6	3	



#### District Health Assessment for District 120 through May 2020

To the second	TERNATIONAL	Clubs										Memb	pership			Me	ember \$	Strength		Cancellat	tion	Rej	ports	Finance	Le	eadership	
	Status/ rict Number ne of Months in Status *	Active Clubs	Clubs in Status Quo		% Status Quo Clubs in Financia Suspensior	Clubs I		Net		Members		YTD Add	YTD (inclu Drop Active	owth NetGro	vth% Count des Montl and Ago	12 Me	er Club	% of Clubs with less than 20 members	Cancelle Club	d Lost Due to	% of Clubs Cancelled for Non-Financia I	% No MMR in 3 Months	% No Officer Report in 12 months	% of Clubs with balance 90+ days	Number of Zone Chairs Recorded	Number D of O Region Va Chairs Recorded	Officers
120	T(24)	57	0	57	0%	0	2	-2	1115	0	1115	33	79	-46 -3.9	5% 1,1	75	20	47%	11	11	100%	16%	0%	4%	9	4	
		57	0	57	0%	0	2	-2	1115	0	1115	33	79	-46 -3.9	5% 1,1	75	20	47%	11	11	100%	16%	0%	4%	9	4	



#### District Health Assessment for District 121 through May 2020

•	WERNATIONAL .	Clubs										Memb	pership			Member	Strength		Cancella	tion	Rej	ports	Finance	Le	eadership	
	Status istrict Numbe lame of Montl in Status	r Clubs	Clubs in Status Quo			Clubs I	Cancelled Clubs	Net		Members		YTD Add	YTD (included Drop Active )	wth NetGrowth	% Count 12 Months d Ago	Count	Clubs with less	Cancelle Club	ed Lost Due to	% of Clubs Cancelled for Non-Financia I	% No MMR in 3 Months	% No Officer Report in 12 months	% of Clubs with balance 90+ days	Number of Zone Chairs Recorded	Number Dist of Offic Region Vacar Chairs * Recorded	cers
12	21 T(24	54	0	54	0%	1	1	0	1015	0	1015	68	79	-11 -1.07%	1,061	19	59%	16	0	100%	37%	7%	9%	15	6	
		54	0	54	0%	1	1	0	1015	0	1015	68	79	-11 -1.07%	1,061	19	59%	16	0	100%	37%	7%	9%	15	6	



#### District Health Assessment for District 122 through May 2020

	WERNATIONAL				Clubs							Memb	ership				Member	Strength		Cancella	tion	Rep	orts	Finance	Le	eadership	<u> </u>
	Statu strict Numb ame of Mon in Statu	er Clubs hs			% Status Quo Clubs in Financial Suspensior	Clubs I		Net	Current Members I In Active I Clubs	Members			YTD (inclu Drop Active	owth NetG	cludes ve and	Count 12 Months Ago		% of Clubs with less than 20 members	Cancelle Club	d Lost Due to	% of Clubs Cancelled for Non-Financia I	% No MMR in 3 Months	% No Officer Report in 12 months	% of Clubs with balance 90+ days	Number of Zone Chairs Recorded	of	Officers Vacancies **
12	<b>2</b> P	4	3 0	48	0%	0	0	0	908	0	908	59	69	-10 -1	.09%	920	19	56%	0	0	0%	52%	0%	4%	12	3	
		48	0	48	0%	0	0	0	908	0	908	59	69	-10 -1	.09%	920	19	56%	0	0	0%	52%	0%	4%	12	3	



#### District Health Assessment for District 123 through May 2020

To the second	ERNATIONAL	Clubs									Memb	ership			Member	Strength	Cancel	ation	Re	oorts	Finance	Le	eadership		
	Status/ ict Number ne of Months in Status *	Active Clubs	Clubs in Status Quo		% Status Quo Clubs in Financia Suspensior	Clubs I		Net	Current Members In Active Clubs	Members	Total		NetG YTD (incl Drop Activ	TD YTD frowth NetGrowth? ludes (includes re and Active and s Quo) Status Quo	6 Count 12 Months Ago	Count	% of Clubs with less than 20 members	Average Member Cancelled Lost Club Due to Age Cancelle Clubs	s % of Clubs Cancelled for d Non-Financia I	% No MMR in 3 Months	% No Officer Report in 12 months	% of Clubs with balance 90+ days	Number of Zone Chairs Recorded		District Officers acancies
123	Р	18	0	18	0%	0	1	-1	161	0	161	7	44	-37 -18.69%	200	9	100%	27	0%	61%	6%	0%	5	2	
		18	0	18	0%	0	1	-1	161	0	161	7	44	-37 -18.69%	200	9	100%	27 (	0%	61%	6%	0%	5	2	



#### District Health Assessment for District 124 through May 2020

WIERNATIONAL P				Clubs							Mem	bership				Member	Strength		Cancella	tion	Rej	oorts	Finance	Le	eadership	
Status/ District Number Name of Months in Status *	Active Clubs	Clubs in Status Quo		% Status Quo Clubs in Financial Suspensior	Clubs I	Clubs	Net	Current Members I In Active I Clubs	Members	Total	YTD Add	NetG YTD (inc Drop Activ	ludes /e and	YTD NetGrowth% (includes Active and Status Quo)	Count 12 Months Ago	Count	% of Clubs with less than 20 members	Cancelle Club	d Lost Due to	% of Clubs Cancelled for Non-Financia I	% No MMR in 3 Months	% No Officer Report in 12 months	% of Clubs with balance 90+ days	Number of Zone Chairs Recorded	of	Officers Vacancies **
124	74	0	74	0%	6	1	5	1568	0	1568	272	211	61	4.05%	1,485	21	49%	8	8	0%	0%	0%	9%	18	8	
	74	0	74	0%	6	1	5	1568	0	1568	272	211	61	4.05%	1,485	21	49%	8	8	0%	0%	0%	9%	18	8	

# District Health Assessment for District 126 through May 2020

To.	TERNATIONAL	Clubs										Memb	ership			Member	Strength	_	Cancella	tion	Rej	oorts	Finance	Le	eadership	
	Status/ rict Number ne of Months in Status *	Active Clubs	Clubs in Status Quo		% Status Quo Clubs in Financial Suspension	Clubs	Cancelled Clubs	Net	Members In Active	Members	Current Total Members Count	YTD Add	YTD (includ Drop Active a	wth NetGrowth	% Count 12 Months I Ago		with less	Cancelle Club	ed Lost Due to	% of Clubs Cancelled for Non-Financia I	% No MMR in 3 Months	% No Officer Report in 12 months	% of Clubs with balance 90+ days	Number of Zone Chairs Recorded		District Officers cancies
126	T(23)	58	0	58	0%	1	2	-1	1226	0	1226	83	110	-27 -2.15%	1,238	21	41%	9	9	50%	26%	2%	10%	18	4	
		58	0	58	0%	1	2	-1	1226	0	1226	83	110	-27 -2.15%	1,238	21	41%	9	9	50%	26%	2%	10%	18	4	



#### District Health Assessment for District 128 through May 2020

•	WERNATIONAL TO	Clubs										Memb	ership			Membe	r Strength		Cancellat	tion	Rej	oorts	Finance	Le	eadership	<u> </u>
	Status/ strict Number ame of Month in Status	s	Clubs in Status Quo		% Status Quo Clubs in Financial Suspensior	Clubs I		Net	Current Members I In Active Clubs	Members	Total	YTD Add	YTD (inclu Drop Active	owth NetGrow	h% Count 1 s Months nd Ago	Count	Clubs with less	Cancelled Club	Lost Due to	% of Clubs Cancelled for Non-Financia I	% No MMR in 3 Months	% No Officer Report in 12 months	% of Clubs with balance 90+ days	Number of Zone Chairs Recorded	of	Officers Vacancies **
12	8 P	26	0	26	0%	0	0	0	741	0	741	29	55	-26 -3.39°	% 764	29	27%	0	0	0%	62%	0%	15%	5	2	
		26	0	26	0%	0	0	0	741	0	741	29	55	-26 -3.39°	<b>6</b> 764	29	27%	0	0	0%	62%	0%	15%	5	2	

### District Health Assessment for District 129 through May 2020

WIERWATION NO.	Clubs										Mem	bership				Member	Strength		Cancella	tion	Rej	oorts	Finance	Le	adership	
Status/ District Number Name of Months in Status *	Active Clubs	Clubs in Status Quo		% Status Quo Clubs in Financial Suspensior	Clubs	Cancelled Clubs	Net	Members In Active			YTD Add	NetG YTD (inc Drop Activ	ludes ve and	YTD NetGrowth% (includes Active and Status Quo)	Count 12 Months Ago		with less	Cancelle Club	ed Lost Due to	% of Clubs Cancelled for Non-Financia I	% No MMR in 3 Months	% No Officer Report in 12 months	% of Clubs with balance 90+ days	Number of Zone Chairs Recorded		District Officers acancies
129	59	0	59	0%	0	0	0	1469	0	1469	55	70	-15	-1.01%	1,459	25	22%	0	0	0%	15%	2%	2%	10	2	
	59	0	59	0%	0	0	0	1469	0	1469	55	70	-15	-1.01%	1,459	25	22%	0	0	0%	15%	2%	2%	10	2	



#### District Health Assessment for District 130 through May 2020

7	WIERWATIONAL TO	Clubs										Meml	bership			Member	Strength	Cance	llation	Re	ports	Finance	Le	eadership	<u> </u>
	Status/ strict Number ame of Months in Status	3	Clubs in Status Quo		% Status Quo Clubs in Financial Suspensior	Clubs I		Net	Current Members In Active Clubs	Members	Total	YTD Add	YTD (include Drop Active ar	`	Count 12 Months Ago	Count	% of Clubs with less than 20 members	Cancelled Los	o for led Non-Financia	% No MMR in 3 Months	% No Officer Report in 12 months	% of Clubs with balance 90+ days	Number of Zone Chairs Recorded	of	Officers Vacancies **
130	) Р	30	0	30	0%	0	0	0	574	0	574	47	40	7 1.23%	570	19	50%	0	0 0%	47%	0%	33%	8	2 GS	т
		30	0	30	0%	0	0	0	574	0	574	47	40	7 1.23%	570	19	50%	0	0 0%	47%	0%	33%	8	2	



#### District Health Assessment for District 131 through May 2020

To the second	TERMATIONAL TO THE TERMINATION AND THE TERMINA	Clubs										Memb	pership				Member	Strength		Cancellat	ion	Rep	oorts	Finance	Le	eadership	
	Status/ rict Number me of Months in Status *	Active Clubs	Clubs in Status Quo		% Status Quo Clubs in Financia Suspensior	Clubs I	Cancelled Clubs	Net		Members		YTD Add	YTD (inclu Drop Active	owth Net des (in and Ac	ncludes	Count 12 Months Ago	Count	% of Clubs with less than 20 members	Cancelle Club	ed Lost Due to	% of Clubs Cancelled for Non-Financia I	% No MMR in 3 Months	% No Officer Report in 12 months	% of Clubs with balance 90+ days	Number of Zone Chairs Recorded	Number D of O Region Va Chairs Recorded	Officers
131	Р	34	0	34	0%	0	0	0	663	0	663	32	43	-11	-1.63%	674	20	53%	0	0	0%	53%	0%	0%	6	2	
		34	0	34	0%	0	0	0	663	0	663	32	43	-11 -	-1.63%	674	20	53%	0	0	0%	53%	0%	0%	6	2	



#### District Health Assessment for District 132 through May 2020

	WIERHAT	OMAL	Clubs										Memb	pership	)			Member	Strength		Cancellat	tion	Rep	orts	Finance	Le	adership	,
	istrict Name	Status/ Number of Months n Status *	Active Clubs	Clubs in Status Quo		% Status Quo Clubs in Financial Suspensior	Clubs		Net	Current Members I In Active Clubs	Members	Total		YTD ( Drop A	includes ctive and	YTD NetGrowth% (includes Active and Status Quo)	Count 12 Months Ago	Count	% of Clubs with less than 20 members	Cancelle Club	d Lost Due to	% of Clubs Cancelled for Non-Financia I	% No MMR in 3 Months	% No Officer Report in 12 months	% of Clubs with balance 90+ days	Number of Zone Chairs Recorded	of	Officers Vacancies **
1:	32	Р	44	0	44	0%	1	5	-4	754	0	754	67	214	-147	-16.32%	905	17	68%	4	85	20%	55%	2%	32%	12	4	
			44	0	44	0%	1	5	-4	754	0	754	67	214	-147	-16.32%	905	17	68%	4	85	20%	55%	2%	32%	12	4	

## District Health Assessment for District 133 through May 2020

WERNATIONIS.	-			Clubs							Meml	bership				Member	Strength		Cancella	tion	Rej	oorts	Finance	Le	eadership	
Status/ District Number Name of Months in Status *	Active Clubs	Clubs in Status Quo			Clubs		Net	Current Members I In Active I Clubs	lembers/	Total	YTD Add	Ne YTD (ii Drop Ac	ncludes tive and	YTD NetGrowth% (includes Active and Status Quo)	Count 12 Months Ago		with less	Cancelle Club	ed Lost Due to	% of Clubs Cancelled for Non-Financia I	% No MMR in 3 Months	% No Officer Report in 12 months	% of Clubs with balance 90+ days	Number of Zone Chairs Recorded		District fficers cancies
133	103	0	103	0%	0	2	-2	2144	0	2144	73	158	-85	-3.81%	2,234	21	51%	17	27	50%	59%	2%	7%	12	0	
	103	0	103	0%	0	2	-2	2144	0	2144	73	158	-85	-3.81%	2,234	21	51%	17	27	50%	59%	2%	7%	12	0	



#### District Health Assessment for District 134 through May 2020

	WERNATIONAL P	Clubs										Meml	bership				Member	Strength		Cancellat	tion	Rep	orts	Finance	Le	adersh	<u>ip</u>
	Status/ strict Number ame of Months in Status *	Active Clubs	Clubs in Status Quo		% Status Quo Clubs in Financia Suspensior	Clubs	Cancelled Clubs	Net	Members		Current Total Members Count	YTD Add	YTD (inclu Drop Active	owth Net des (i and Ad	YTD tGrowth% includes ctive and atus Quo)	Months Ago	Member	% of Clubs with less than 20 members	Cancelle Club	d Lost Due to	% of Clubs Cancelled for Non-Financia I	% No MMR in 3 Months	% No Officer Report in 12 months	% of Clubs with balance 90+ days	Number of Zone Chairs Recorded	of	
134	<b>4</b> P	25	0	25	0%	2	0	2	596	0	596	42	3	39	7.00%	530	24	20%	0	0	0%	92%	12%	0%	0		nd 'DG,GLT,GMT GST
		25	0	25	0%	2	0	2	596	0	596	42	3	39	7.00%	530	24	20%	0	0	0%	92%	12%	0%	0	0	



#### District Health Assessment for Ident 5787 - MALTA - UND through May 2020

WIERNATIONAL P				Clubs							Memb	ership			Member	Strength		Cancellat	tion	Rej	oorts	Finance	Le	eadership	
Status/ District Number Name of Months in Status *	Active Clubs	Clubs in Status Quo		% Status Quo Clubs in Financial Suspensior	Clubs		Net	Current Members I In Active Clubs			YTD Add	YTD (includes Drop Active an	•	Count 12 Months Ago		% of Clubs with less than 20 members	Cancelle Club	d Lost Due to	% of Clubs Cancelled for Non-Financia I	% No MMR in 3 Months	% No Officer Report in 12 months	% of Clubs with balance 90+ days	Number of Zone Chairs Recorded	of	District Officers Vacancies **
Ident 5787 - MALTA	4	0	4	0%	0	0	0	132	0	132	5	2	3 2.33%	126	33	25%	0	0	0%	75%	0%	50%	0	0	
	4	0	4	0%	0	0	0	132	0	132	5	2	3 2.33%	126	33	25%	0	0	0%	75%	0%	50%	0	0	



#### District Health Assessment for Ident 5795 - PRINCIPAT D'ANDORRA - UND through May 2020

WIERHATIONAL P	Clubs										Meml	bership	)			Member	Strength		Cancella	tion	Rep	oorts	Finance	Le	eadership	
Status/ District Number Name of Months in Status *	Active Clubs	Clubs in Status Quo		% Status Quo Clubs in Financial Suspensior	Clubs	Cancelled Clubs	Net	Current Members In Active Clubs	Members		YTD Add	YTD (i Drop A	includes ctive and	YTD NetGrowth% (includes Active and Status Quo)	Months Ago	Member	% of Clubs with less than 20 members	Cancelle Club	d Lost Due to	% of Clubs Cancelled for Non-Financia I	% No MMR in 3 Months	% No Officer Report in 12 months	% of Clubs with balance 90+ days	Number of Zone Chairs Recorded	Number of ( Region V Chairs Recorded	Officers
ldent 5795 - PRINCIPAT D'ANDORRA	1	0	1	0%	0	0	0	36	0	36	9	14	-5	-12.20%	41	36	0%	0	0	0%	0%	0%	0%	0	0	
	1	0	1	0%	0	0	0	36	0	36	9	14	-5	-12.20%	41	36	0%	0	0	0%	0%	0%	0%	0	0	



## District Health Assessment for Ident 5811 - BOSNIA & HERZEGOVINA - UND through May 2020

CAPTERNATIONAL P				Clubs							Meml	bershi	р			Member	Strength		Cancella	tion	Rep	orts	Finance	Le	eadership	
Status/ District Number Name of Months in Status *	Active Clubs	Clubs in Status Quo		% Status Quo Clubs in Financial Suspension	Clubs	Cancelled Clubs	Net	Current Members In Active Clubs	Members		YTD Add	YTD Drop	(includes Active and	YTD NetGrowth% (includes Active and Status Quo)	Months Ago	Member	% of Clubs with less than 20 members	Cancelle Club	d Lost Due to	% of Clubs Cancelled for Non-Financia I	% No MMR in 3 Months	% No Officer Report in 12 months	% of Clubs with balance 90+ days	Number of Zone Chairs Recorded	Number I of C Region Va Chairs Recorded	Officers
ldent 5811 - BOSNIA & HERZEGOVINA	4	0	4	0%	0	1	-1	74	. 0	74	2	28	-26	-26.00%	102	19	50%	3	20	0%	50%	0%	75%	0	0	
	4	0	4	0%	0	1	-1	74	1 0	74	2	28	-26	-26.00%	102	19	50%	3	20	0%	50%	0%	75%	0	0	



# District Health Assessment for Ident 5815 - REPUBLIC OF MONTENEGRO - UND through May 2020

WIERNATIONAL P				Clubs							Memb	ership				Member	Strength	_	Cancellat	tion	Rep	oorts	Finance	Le	eadership	
Status/ District Number Name of Months in Status *	Active Clubs	Clubs in Status Quo		% Status Quo Clubs in Financial Suspensior	Clubs	Cancelled Clubs	Net	Current Members In Active Clubs			YTD Add	YTD (inclu Drop Active	owth Ne ides (i and A	includes	Count 12 Months Ago	Average Member Count Per Club	% of Clubs with less than 20 members	Cancelle Club	d Lost Due to	% of Clubs Cancelled for Non-Financia I	% No MMR in 3 Months	% No Officer Report in 12 months	% of Clubs with balance 90+ days	Number of Zone Chairs Recorded	of	District Officers Vacancies **
Ident 5815 - REPUBLIC OF MONTENEGRO	2	0	2	0%	0	0	0	48	0	48	6	2	4	9.09%	44	24	0%	0	0	0%	100%	0%	100%	0	0	
	2	0	2	0%	0	0	0	48	0	48	6	2	4	9.09%	44	24	0%	0	0	0%	100%	0%	100%	0	0	

 Copyright 2020 LCI, Inc.
 Printed On 6/16/2020 3:28:55AM

 Page 38 of 52
 MBR0085\_DistrictHealthAssessment.rpt



## District Health Assessment for Ident 5827 - REP OF GEORGIA - UND through May 2020

CHIERNATIONIS!				Clubs							Memb	ership			Member	Strength		Cancella	tion	Rep	orts	Finance	Le	eadership	1
Status/ District Number Name of Months in Status *	Active Clubs	Clubs in Status Quo		% Status Quo Clubs in Financia Suspensior	Clubs		Net	Members In Active		Total	YTD Add	YTD (inclu Drop Active	owth NetGrowth	% Count 12 Months d Ago		% of Clubs with less than 20 members	Cancelle Club	d Lost Due to	% of Clubs Cancelled for Non-Financia I	% No MMR in 3 Months	% No Officer Report in 12 months	% of Clubs with balance 90+ days	Number of Zone Chairs Recorded	of	District Officers Vacancies **
Ident 5827 - REP OF GEORGIA	14	0	14	0%	1	0	1	227	0	227	41	4	37 19.47%	211	16	43%	0	0	0%	93%	29%	43%	0	0	
	14	0	14	0%	1	0	1	227	0	227	41	4	37 19.47%	211	16	43%	0	0	0%	93%	29%	43%	0	0	



#### District Health Assessment for Ident 5831 - REP OF KYRGYZSTAN - UND through May 2020

WIERNATIONAL .				Clubs							Mem	bership	)			Member	Strength		Cancellat	tion	Rep	orts	Finance	Le	eadership	
Status/ District Number Name of Months in Status *	Active Clubs	Clubs in Status Quo		% Status Quo Clubs in Financial Suspension	Clubs	Cancelled Clubs	Net	Members	Members		YTD Add	YTD (in	ncludes ctive and	YTD NetGrowth% (includes Active and Status Quo)	Months Ago	Member	% of Clubs with less than 20 members	Cancelle Club	ed Lost Due to	% of Clubs Cancelled for Non-Financia I	% No MMR in 3 Months	% No Officer Report in 12 months	% of Clubs with balance 90+ days	Number of Zone Chairs Recorded	Number D of O Region Va Chairs Recorded	Officers
Ident 5831 - REP OF KYRGYZSTAN	1	0	1	0%	0	0	0	10	0	10	0	0	0	0.00%	17	10	100%	0	0	0%	100%	0%	0%	0	0	
	1	0	1	0%	0	0	0	10	0	10	0	0	0	0.00%	17	10	100%	0	0	0%	100%	0%	0%	0	0	



#### District Health Assessment for Ident 5835 - ALBANIA - UND through May 2020

CHIERNATIONIS!				Clubs							Mem	bership				Member	Strength		Cancella	tion	Rep	orts	Finance	Le	eadership	1
Status/ District Number Name of Months in Status *	Active Clubs	Clubs in Status Quo		% Status Quo Clubs in Financial Suspension	Clubs		Net	Members In Active		Total	YTD Add	Net@ YTD (inc Drop Activ	ludes ve and	YTD NetGrowth% (includes Active and Status Quo)	Count 12 Months Ago	Count	% of Clubs with less than 20 members	Cancelle Club	d Lost Due to	% of Clubs Cancelled for Non-Financia I	% No MMR in 3 Months	% No Officer Report in 12 months	% of Clubs with balance 90+ days	Number of Zone Chairs Recorded	of	District Officers Vacancies **
Ident 5835 - ALBANIA	4	0	4	0%	0	0	0	80	0	80	23	22	1	1.27%	97	20	25%	0	0	0%	75%	0%	75%	0	0	
	4	0	4	0%	0	0	0	80	0	80	23	22	1	1.27%	97	20	25%	0	0	0%	75%	0%	75%	0	0	



## District Health Assessment for Ident 5839 - BELARUS REP. - UND through May 2020

CHIERNATIONIS!				Clubs							Memb	ership				Member	Strength		Cancella	tion	Rep	orts	Finance	Le	eadership	
Status/ District Number Name of Months in Status *	Active Clubs	Clubs in Status Quo		% Status Quo Clubs in Financial Suspension	Clubs		Net	Current Members In Active Clubs		Total	YTD Add	YTD (inclued Drop Active	owth NetGro des (incl	owth% udes e and	Count 12 Months Ago		% of Clubs with less than 20 members	Cancelle Club	ed Lost Due to	% of Clubs Cancelled for Non-Financia I	% No MMR in 3 Months	% No Officer Report in 12 months	% of Clubs with balance 90+ days	Number of Zone Chairs Recorded	of	District Officers Vacancies **
ldent 5839 - BELARUS REP.	4	0	4	0%	0	0	0	55	0	55	6	4	2 3.7	7%	53	14	100%	0	0	0%	50%	0%	0%	0	0	
	4	0	4	0%	0	0	0	55	0	55	6	4	2 3.7	7%	53	14	100%	0	0	0%	50%	0%	0%	0	0	



## District Health Assessment for Ident 5851 - REP OF SAN MARINO - UND through May 2020

MITERNATIONAL				Clubs							Mem	bership				Member	Strength		Cancella	tion	Rep	orts	Finance	Le	eadership	
Status/ District Number Name of Months in Status *	Active Clubs	Clubs in Status Quo		% Status Quo Clubs in Financial Suspensior	Clubs	Cancelled Clubs	Net	Members In Active	Members		YTD Add	Neto YTD (inc Drop Act	cludes ive and	YTD NetGrowth% (includes Active and Status Quo)	Months Ago	Member	% of Clubs with less than 20 members	Cancelle Club	ed Lost Due to	% of Clubs Cancelled for Non-Financia I	% No MMR in 3 Months	% No Officer Report in 12 months	% of Clubs with balance 90+ days	Number of Zone Chairs Recorded	Region Vac Chairs	Officers
Ident 5851 - REP OF SAN MARINO	1	0	1	0%	0	0	0	43	0	43	0	0	0	0.00%	42	43	0%	0	0	0%	0%	0%	0%	0	0	
	1	0	1	0%	0	0	0	43	3 0	43	0	0	0	0.00%	42	43	0%	0	0	0%	0%	0%	0%	0	0	



## District Health Assessment for Ident 5855 - CYPRUS - UND through May 2020

CHIERNATIONIS!				Clubs							Meml	pership				Member	Strength		Cancella	tion	Rep	oorts	Finance	Le	eadership	1
Status/ District Number Name of Months in Status *	Active Clubs	Clubs in Status Quo		% Status Quo Clubs in Financia Suspensior	Clubs		Net	Members I In Active		Current Total Members Count	YTD Add	Ne YTD (ir Drop Ac	ncludes tive and	YTD NetGrowth% (includes Active and Status Quo)	Count 12 Months Ago		% of Clubs with less than 20 members	Cancelle Club	d Lost Due to	% of Clubs Cancelled for Non-Financia I	% No MMR in 3 Months	% No Officer Report in 12 months	% of Clubs with balance 90+ days	Number of Zone Chairs Recorded	of	District Officers Vacancies **
Ident 5855 - CYPRUS	15	0	15	0%	0	1	-1	420	0	420	32	75	-43	-9.29%	467	28	27%	2	20	0%	13%	0%	20%	0	0	
	15	0	15	0%	0	1	-1	420	0	420	32	75	-43	-9.29%	467	28	27%	2	20	0%	13%	0%	20%	0	0	



#### District Health Assessment for Ident 5863 - REP OF MOLDOVA - UND through May 2020

MIERMATIONIA				Clubs							Meml	pership			Member	Strength		Cancella	tion	Rep	orts	Finance	Le	eadership	
Status/ District Number Name of Months in Status *	Active Clubs	Clubs in Status Quo		% Status Quo Clubs in Financial Suspensior	Clubs	Cancelled Clubs	Net	Members In Active		Total	YTD Add	YTD (include Drop Active ar	`	6 Count 12 Months Ago		% of Clubs with less than 20 members	Cancelle Club	d Lost Due to	% of Clubs Cancelled for Non-Financia I	% No MMR in 3 Months	% No Officer Report in 12 months	% of Clubs with balance 90+ days	Number of Zone Chairs Recorded		**
Ident 5863 - REP OF MOLDOVA	3	0	3	0%	0	0	0	35	0	35	12	4	8 29.63%	34	12	100%	0	0	0%	0%	0%	0%	0	0	
	3	0	3	0%	0	0	0	35	0	35	12	4	8 29.63%	34	12	100%	0	0	0%	0%	0%	0%	0	0	



#### District Health Assessment for Ident 5867 - PRIN OF MONACO - UND through May 2020

CAPTER MATIONAL P				Clubs							Memb	ership				Member	Strength		Cancellat	tion	Rep	oorts	Finance	Le	eadership	
Status/ District Number Name of Months in Status *	Active Clubs	Clubs in Status Quo		% Status Quo Clubs in Financial Suspensior	Clubs	Cancelled Clubs	Net	Current Members In Active Clubs			YTD Add	Net YTD (in Drop Act	ncludes tive and	YTD NetGrowth% (includes Active and Status Quo)	Count 12 Months Ago		% of Clubs with less than 20 members	Cancelle Club	d Lost Due to	% of Clubs Cancelled for Non-Financia I	% No MMR in 3 Months	% No Officer Report in 12 months	% of Clubs with balance 90+ days	Number of Zone Chairs Recorded	of	District Officers Vacancies **
Ident 5867 - PRIN OF MONACO	1	0	1	0%	0	0	0	37	0	37	2	4	-2	-5.13%	39	37	0%	0	0	0%	100%	0%	100%	0	0	
	1	0	1	0%	0	0	0	37	0	37	2	4	-2	-5.13%	39	37	0%	0	0	0%	100%	0%	100%	0	0	



## District Health Assessment for Ident 5875 - GIBRALTAR - UND through May 2020

CAPTER MATIONAL P				Clubs							Memb	pership			Member	Strength		Cancella	tion	Rep	oorts	Finance	Le	eadership	<u> </u>
Status/ District Number Name of Months in Status *	Active Clubs	Clubs in Status Quo		% Status Quo Clubs in Financial Suspension	Clubs		Net	Members In Active		Total	YTD Add	YTD (includes Drop Active and	•	Count 12 Months Ago		% of Clubs with less than 20 members	Cancelle Club	d Lost Due to	% of Clubs Cancelled for Non-Financia I	% No MMR in 3 Months	% No Officer Report in 12 months	% of Clubs with balance 90+ days	Number of Zone Chairs Recorded		District Officers Vacancies
ldent 5875 - GIBRALTAR	1	0	1	0%	0	0	0	18	0	18	5	1	4 28.57%	14	18	100%	0	0	0%	100%	0%	0%	0	0	
	1	0	1	0%	0	0	0	18	0	18	5	1 .	4 28.57%	14	18	100%	0	0	0%	100%	0%	0%	0	0	



## District Health Assessment for Ident 5891 - REP OF LATVIA - UND through May 2020

CHTERNATIONIS .				Clubs							Meml	pership			Member	r Strength		Cancella	tion	Re	ports	Finance	Le	eadership	
Status/ District Number Name of Months in Status *	Active Clubs	Clubs in Status Quo		% Status Quo Clubs in Financia Suspensior	Clubs	Cancelled Clubs	Net	Current Members I In Active I Clubs			YTD Add	YTD (included) Drop Active	wth NetGrowth	n% Count 12 s Months id Ago		% of Clubs with less than 20 members	Cancello Club	ed Lost Due to	% of Clubs Cancelled for Non-Financia I	% No MMR in 3 Months	% No Officer Report in 12 months	% of Clubs with balance 90+ days	Number of Zone Chairs Recorded		District Officers acancies
Ident 5891 - REP OF LATVIA	7	0	7	0%	0	0	0	73	0	73	3	9	-6 -7.59%	80	10	100%	0	0	0%	43%	14%	43%	0	0	
	7	0	7	0%	0	0	0	73	0	73	3	9	-6 -7.59%	80	10	100%	0	0	0%	43%	14%	43%	0	0	



## District Health Assessment for Ident 5911 - REPUBLIC OF KOSOVO - UND through May 2020

MTERNATIONAL	Clubs								Membership										Cancella	ion	Reports		Finance	Leadership		
Status/ District Number Name of Months in Status *	Active Clubs	Clubs in Status Quo	Clubs	% Status Quo Clubs In Financia Suspensior	Clubs		Net	Current Members In Active Clubs	Members		YTD Add	YTD (i Drop A	includes ctive and	YTD NetGrowth% (includes Active and Status Quo)	Months Ago	Member	% of Clubs with less than 20 members	Cancelle Club	d Lost Due to	% of Clubs Cancelled for Non-Financia I	% No MMR in 3 Months	% No Officer Report in 12 months	% of Clubs with balance 90+ days	Number of Zone Chairs Recorded	Number I of C Region Va Chairs Recorded	Officers
Ident 5911 - REPUBLIC OF KOSOVO	3	0	3	0%	2	0	2	78	0	78	66	18	48	160.00%	30	26	0%	0	0	0%	100%	0%	100%	0	0	
	3	0	3	0%	2	0	2	78	0	78	66	18	48	160.00%	30	26	0%	0	0	0%	100%	0%	100%	0	0	



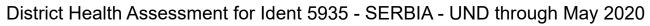
## District Health Assessment for Ident 5915 - ARMENIA - UND through May 2020

WERNATIONIS.	Clubs										Meml	bership			Member	Strength	_	Cancella	tion	Reports		Finance	Le	Leadership	
Status/ District Number Name of Months in Status *	Active Clubs	Clubs in Status Quo		% Status Quo Clubs in Financial Suspensior	Clubs	Cancelled Clubs	Net	Members I In Active			YTD Add	YTD (include: Drop Active an		6 Count 12 Months Ago		% of Clubs with less than 20 members	Cancelle Club	ed Lost Due to	% of Clubs Cancelled for Non-Financia I	% No MMR in 3 Months	% No Officer Report in 12 months	% of Clubs with balance 90+ days	Number of Zone Chairs Recorded		District Officers /acancies **
Ident 5915 - ARMENIA	6	0	6	0%	0	0	0	55	0	55	13	27 -1	4 -20.29%	68	9	100%	0	0	0%	17%	0%	100%	0	0	
	6	0	6	0%	0	0	0	55	0	55	13	27 -1	4 -20.29%	68	9	100%	0	0	0%	17%	0%	100%	0	0	



#### District Health Assessment for Ident 5931 - BULGARIA - UND through May 2020

WIERNATIONAL P	Clubs										Memb	pership			Member	Strength		Cancella	tion	Reports		Finance	Le	<u> </u>	
Status/ District Number Name of Months in Status *	Active Clubs	Clubs in Status Quo		% Status Quo Clubs in Financia Suspensior	Clubs	Cancelled Clubs	Net	Current Members I In Active Clubs			YTD Add	YTD (include: Drop Active an	`	6 Count 12 Months Ago		% of Clubs with less than 20 members	Cancelled Club	d Lost Due to	% of Clubs Cancelled for Non-Financia I	% No MMR in 3 Months	% No Officer Report in 12 months	% of Clubs with balance 90+ days	Number of Zone Chairs Recorded	of	District Officers Vacancies **
ldent 5931 - BULGARIA	8	0	8	0%	0	0	0	207	0	207	16	13	3 1.47%	205	26	38%	0	0	0%	25%	0%	25%	0	0	
	8	0	8	0%	0	0	0	207	0	207	16	13	3 1.47%	205	26	38%	0	0	0%	25%	0%	25%	0	0	



MERNATIONE	Clubs										Mem	bership			Member	r Strength	١	Cancella	tion	Reports		Finance	Leadership		,
Status/ District Number Name of Months in Status *	Active Clubs	Clubs in Status Quo			Clubs	Clubs	Net	Current Members M In Active II Clubs	/lembers		YTD Add	YTD (include Drop Active ar		Months Ago	Member	Clubs with less	Cancelle Club	ed Lost Due to	% of Clubs Cancelled for Non-Financia I	MMR in	% No Officer Report in 12 months	% of Clubs with balance 90+ days	Number of Zone Chairs Recorded	Number of Region Chairs Recorded	District Officers Vacancies **
Ident 5935 - SERBIA	5	0	5	5 0%	1	0	1	59	0	59	22	21	1 1.72%	60	12	100%	0	0	0%	100%	0%	40%	0	0	
	5	0	5	0%	1	0	1	59	0	59	22	21	1 1.72%	60	12	100%	0	0	0%	100%	0%	40%	0	0	

<sup>\* -</sup> District Status: P - Provisional, T - Transitional.

<sup>\*\* -</sup> District Officers Vacancies: DG - District Governor, 1st VDG - First Vice District Governor, 2nd VDG - Second Vice District Governor.